# Measurements of Magnetic Reconnection to/from Emerging Active Regions

Marika McCarthy

Advised by Dr. David McKenzie

#### Magnetic reconnection...

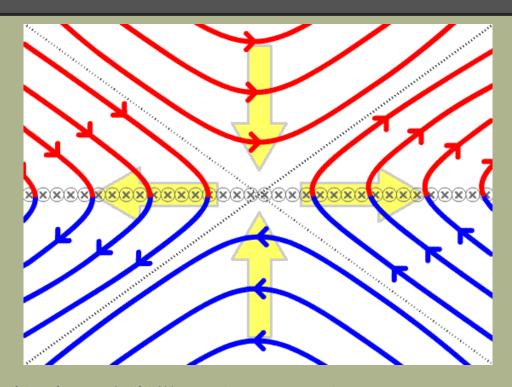
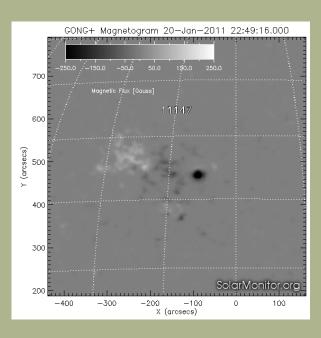
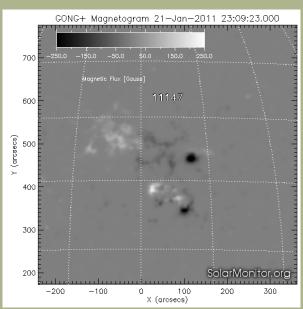
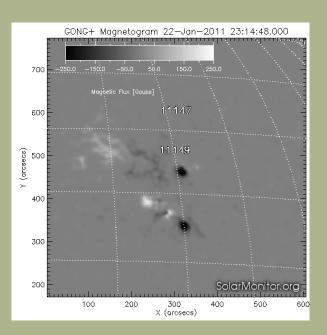



Image via https://en.wikipedia.org/wiki/Magnetic\_reconnection

#### ...to and from emerging active regions







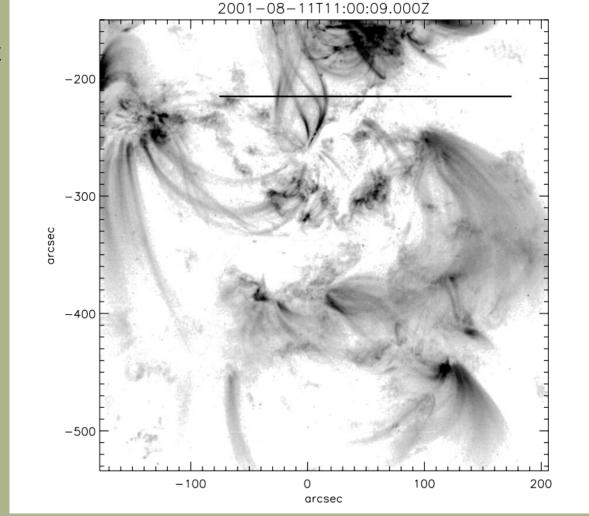


171 Å image from AIA

#### Video via lmsal cutout service <a href="http://www.lmsal.">http://www.lmsal.</a>

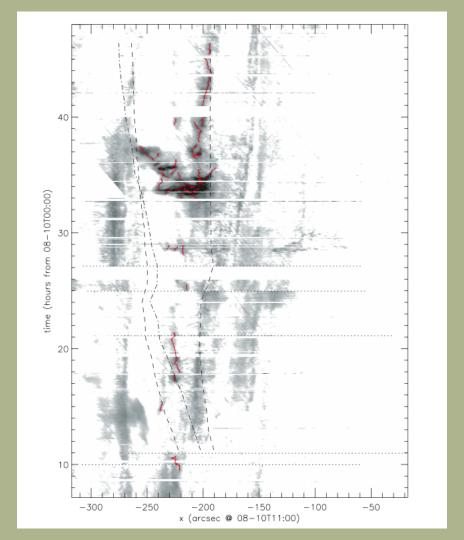
#### What is motivating this?

#### 171 Å from TRACE



Longcope, et. al. "Observations of separator reconnection to an emerging active region." 2005

#### Stack plot using 171 Å TRACE images



Longcope, et. al. "Observations of separator reconnection to an emerging active region." 2005

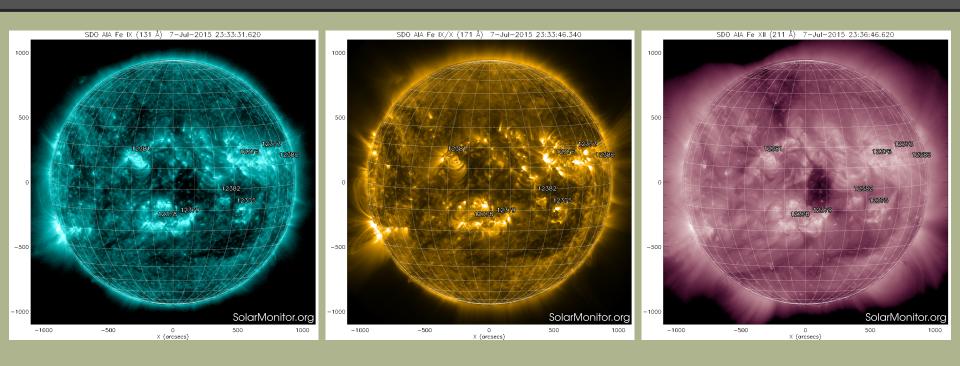
## Primary motivation: Only one case of this in literature

Table of events proposed for analysis (via "Using EUV image sequences to quantify magnetic reconnection in the solar corona" proposal)

|   | date       | ARs       | helio. | ang.          | flares |    | date       | ARs       | helio. | ang.          | flares |
|---|------------|-----------|--------|---------------|--------|----|------------|-----------|--------|---------------|--------|
| # | y-m-d      | old/new   | loc.   | sep.          | C/M    | #  | y-m-d      | old/new   | loc.   | sep.          | C/M/X  |
| 1 | 2011-01-20 | 1147/1149 | N17W04 | $6.3^{\circ}$ | 11/1   | 9  | 2012-01-14 | 1395/1398 | N18E04 | $8.2^{\circ}$ | 3/0    |
| 2 | 2011-02-17 | 1161/1162 | N17W05 | $7.2^{\circ}$ | 20/4   | 10 | 2012-04-18 | 1458/1460 | N18E17 | $9.0^{\circ}$ | 5/0    |
| 3 | 2011-05-15 | 1214/1217 | S18E36 | $5.1^{\circ}$ | 0/0    | 11 | 2013-01-10 | 1649/1655 | S22W02 | $5.1^{\circ}$ | 0/0    |
| 4 | 2011-08-29 | 1277/1282 | N23E01 | $6.1^{\circ}$ | 0/0    | 12 | 2013-02-19 | 1671/1678 | N09W26 | $9.8^{\circ}$ | 10/0   |
| 5 | 2011-10-12 | 1313/1320 | S19W22 | $8.1^{\circ}$ | 7/0    | 13 | 2013-10-13 | 1865/1870 | S13W05 | $9.2^{\circ}$ | 18/3   |
| 6 | 2011-10-29 | 1334/1335 | N15E40 | $8.6^{\circ}$ | 7/0    | 14 | 2013-11-11 | 1893/1900 | S15E15 | $9.2^{\circ}$ | 31/4/1 |
| 7 | 2011-12-05 | 1367/1370 | S29E25 | $8.0^{\circ}$ | 18/0   | 15 | 2013-12-03 | 1908/1914 | S18W19 | $7.6^{\circ}$ | 0/0    |
| 8 | 2011-12-18 | 1381/1382 | S18E36 | $6.0^{\circ}$ | 11/0   | 16 | 2014-04-14 | 2036/2037 | S10E29 | $9.4^{\circ}$ | 31/1   |
|   |            |           |        |               |        |    |            |           |        |               |        |


 Goals are to make quantitative measurements of magnetic reconnection to better understand this phenomena

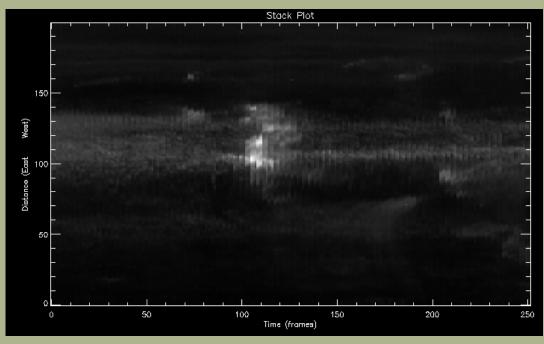
#### AIA



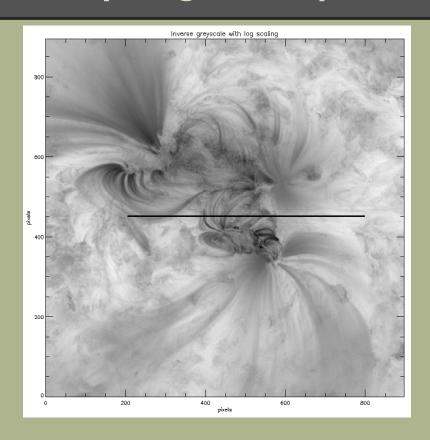
131 Å 10 M K 211 Å 2 M K


## Stack plot

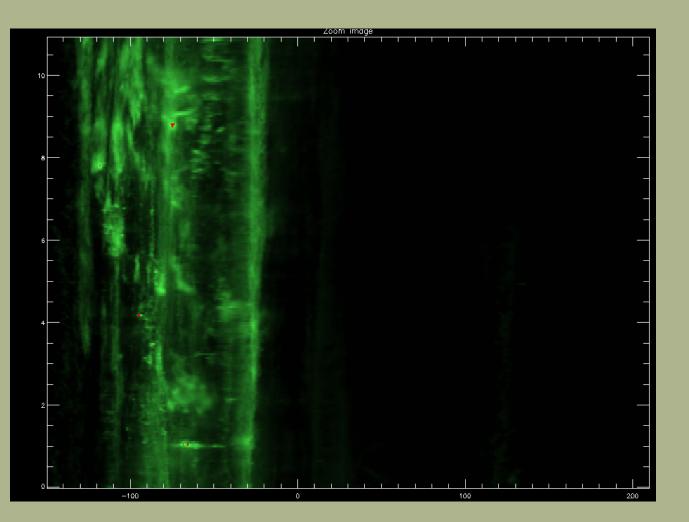


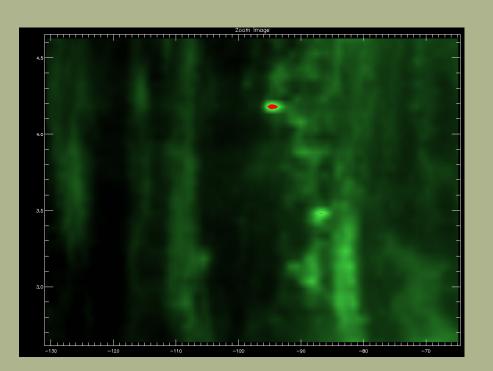


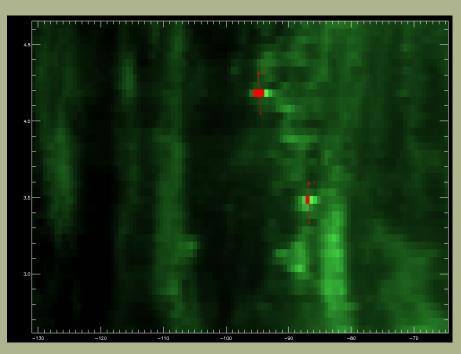
#### Adapting stack plot to fit Anna's pipeline











#### Adjustments to be made to pipeline

Enable hardwired-in plot procedures to be adjusted

#### Next steps

- Using the adapted pipeline on AIA data
- More pipeline
  - Implementing creation of the magnetic model

# Besides quantifying the observed time delay...

- How much coronal current builds up before reconnecting?
- What is the relationship between topological change and energy release?
- What range of reconnection electric fields is observed in these reconnection events?
- What is the distribution of flux tube diameters (and fluxes) created by the reconnection process? Does it vary or is it a fundamental characteristic of coronal reconnection?

### Questions?