## MOSES: The Instrument and The Math

CHARLES KANKELBORG *Physics Department Montana State University* 

Applied Math Seminar 2004 February 26







A pioneering remote sensing experiment is being developed at MSU: the *Multi-Order Solar Extreme Ultraviolet Spectrograph* (*MOSES*). The *MOSES* rocket payload is scheduled for launch from White Sands Missile Range in August of this year. But the success of the mission hinges on what happens after the payload parachutes safely back to Earth: the mathematical and computational challenge of analyzing a new kind of data.





## MOSES: Multi-Order Solar EUV Spectrograph

- NASA sounding rocket payload.
- Built at MSU, largely by students.
- Launch August 19, 2004 from WSMR.
- Extreme Ultraviolet (EUV) observations of the Sun
- Novel "snapshot" imaging spectrometer.
- Data interpretation: inverse problem

















**PI: Charles Kankelborg** 

Optomechanics Dustin Cram Michael Chase John Parker Emily Armitage Sam Hill Greg Stephens

> *H–alpha* Marty Stuart

*Electronics/SW* Lewis Fox Michael Tucker Grant Turner Reggie Mead Ehson Mosleh Haseon Yeon Steven Honig *Thermal* Wayne Janssen Chauncy Whitworth Mike Westereng

*Laboratory* **Corey LaForge** Brandon Anderson Rich Parker GSFC Roger Thomas

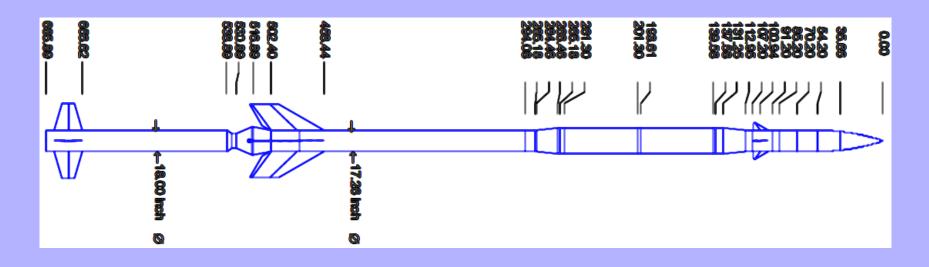
MSSL Louise Harra

LMSAL J.–P. Wuelser



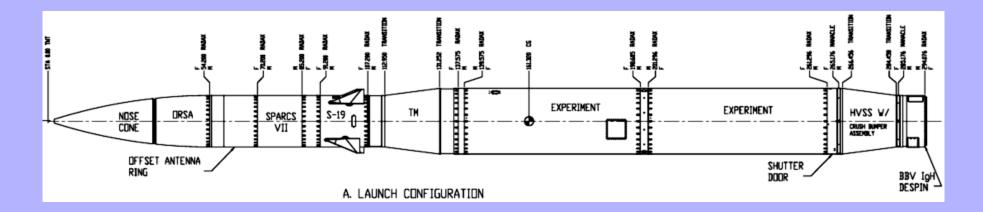


### Suborbital Rocket (NASA's part)



- Terrier booster, Black Brant VC sustainer
- Launch from White Sands Missle Range
- Apogee near 300 km
- 160 km upleg at 100 s; 300 s to obtain data
- Impact 80 km downrange



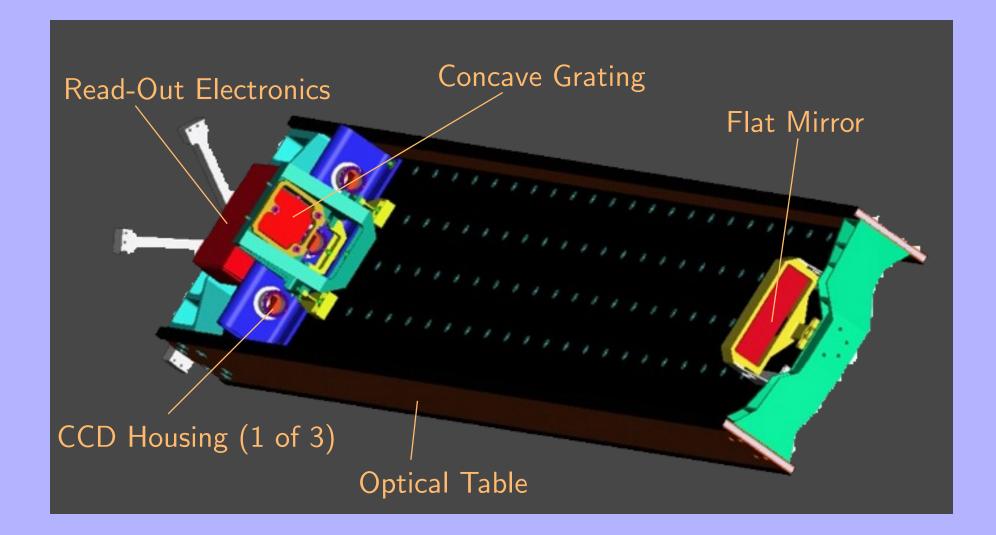


- Guidance, telemetry, solar pointing and recovery (NASA)
- Experiment section (our part!)



#### **MOSES** instrument layout

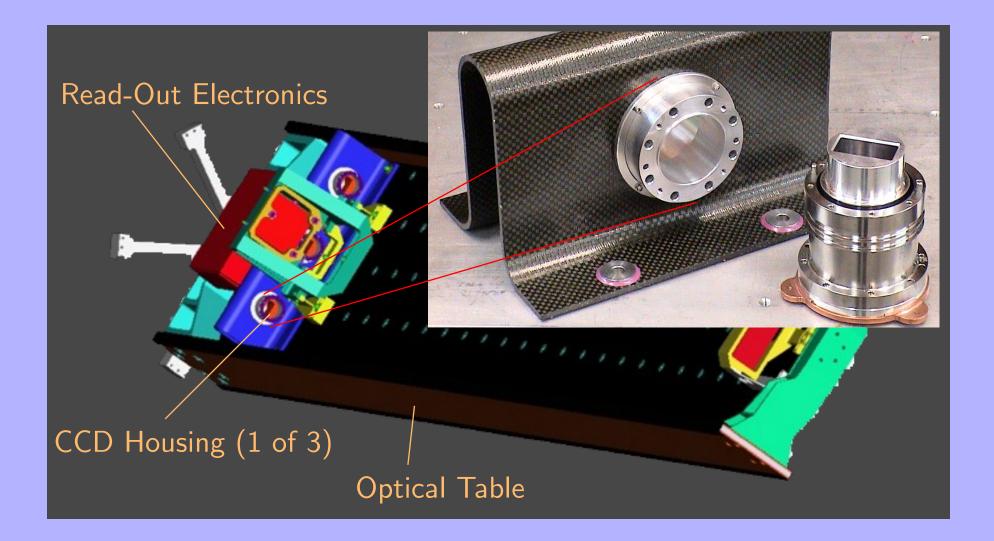






#### MOSES flight hardware

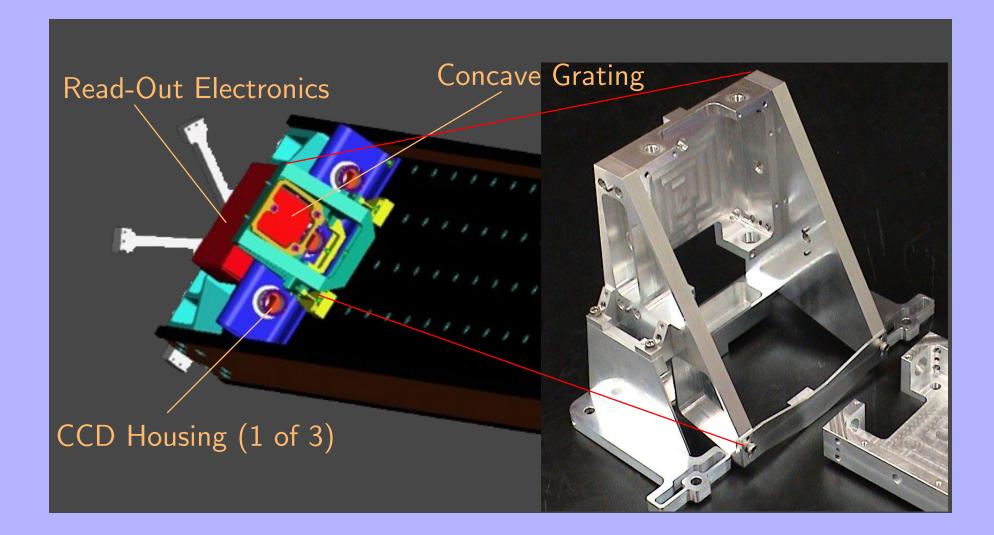






#### **MOSES** flight hardware

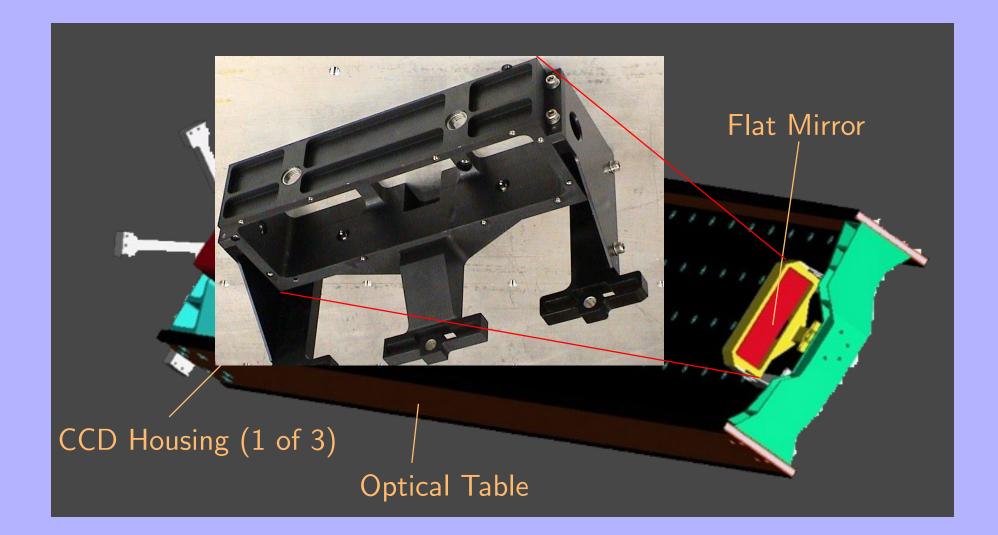






#### **MOSES** flight hardware








#### **EUV Solar Transition Region**






The Sun in HeII,  $\sim 80,000^\circ$ K



#### **Example: Flare Observation**















Pretty picture, not very quantitative.










Velocities and temperatures (but only along a slit).










"Rastering" multiple exposures to build an image.










"Rastering" multiple exposures to build an image.

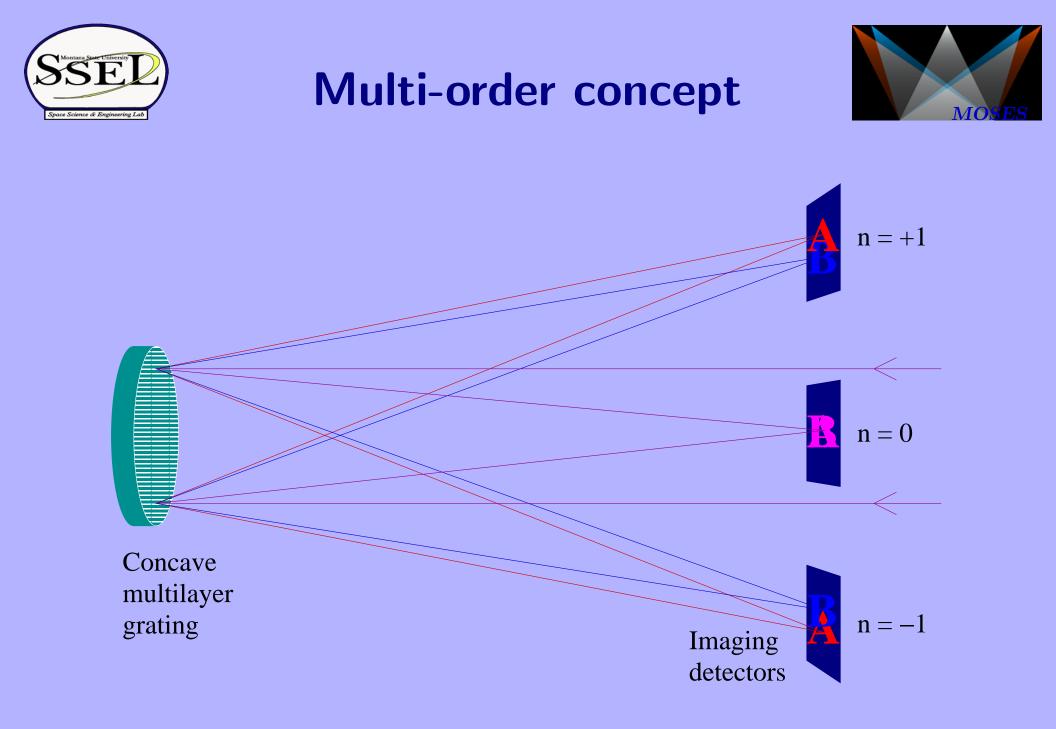


#### **Alternative:** *MOSES*

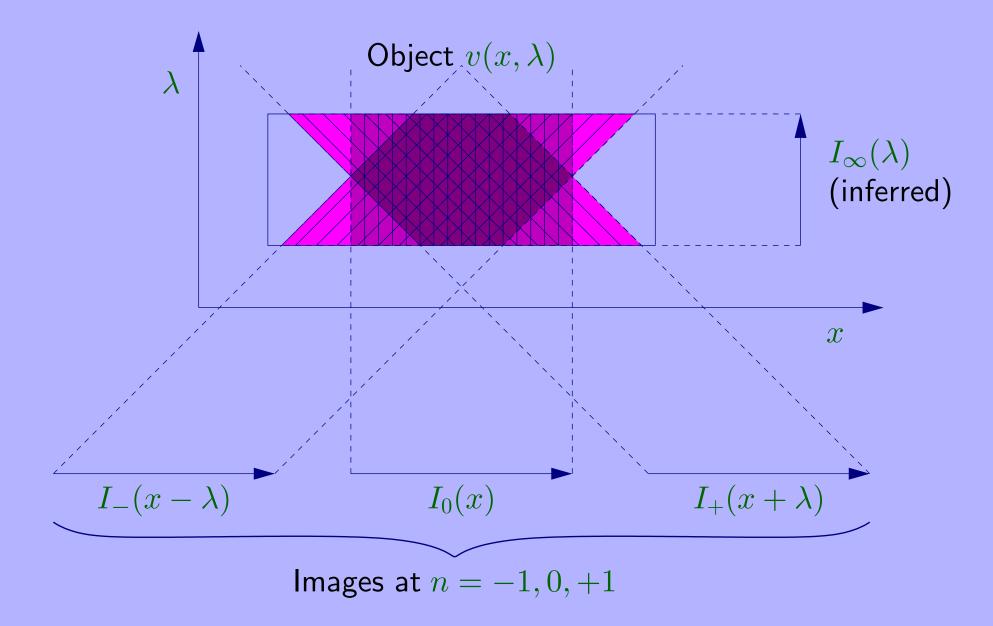




Spectra over entire field in a single exposure!











#### **Disentangling spatial and spectral information**

Can we turn the four projections  $I_+(x+\lambda)$ ,  $I_0(x)$ ,  $I_-(x-\lambda)$ and  $I_{\infty}(\lambda)$  back into  $I(x,\lambda)$ ? And if so, how?

The inversion problem seems poorly constrained: solve for  $M \times N$  parameters from  $M \times 4$  pieces of information!





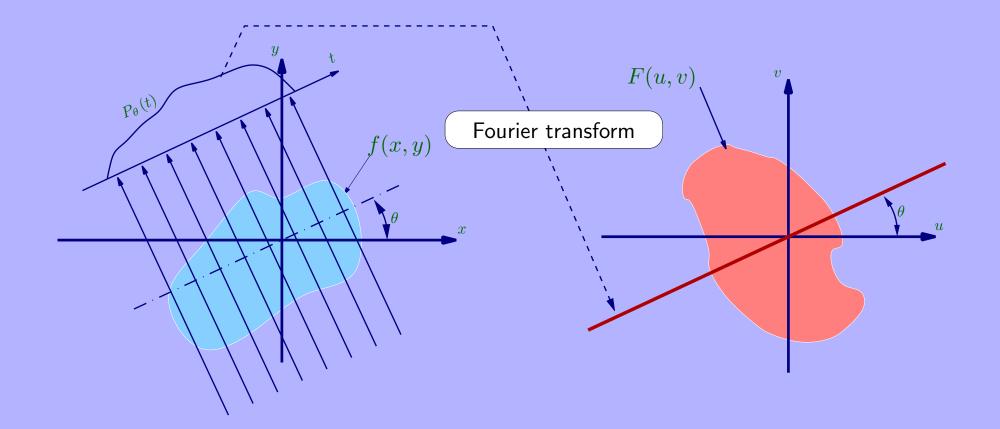
- Parametric modeling
- Singular value decomposition
- Pixon reconstruction
- Fourier backprojection
- Algebraic reconstruction

Fourier backprojection and Algebraic reconstruction will be discussed in detail.



#### **Fourier Slice Theorem**







1.

#### **Fourier Backprojection**



23





1. Create a blank image F(u, v) that will hold the FFT of the reconstructed image  $I(x, \lambda)$ .





- 1. Create a blank image F(u, v) that will hold the FFT of the reconstructed image  $I(x, \lambda)$ .
- 2. Take the Fourier Transform  $F_n(k)$  of each of the four projections  $I_+, I_-, I_0, I_\infty$ .





- 1. Create a blank image F(u, v) that will hold the FFT of the reconstructed image  $I(x, \lambda)$ .
- 2. Take the Fourier Transform  $F_n(k)$  of each of the four projections  $I_+, I_-, I_0, I_\infty$ .
- 3. Use the  $F_n$  to fill in the appropriate slices of F(u, v).





- 1. Create a blank image F(u, v) that will hold the FFT of the reconstructed image  $I(x, \lambda)$ .
- 2. Take the Fourier Transform  $F_n(k)$  of each of the four projections  $I_+, I_-, I_0, I_\infty$ .
- 3. Use the  $F_n$  to fill in the appropriate slices of F(u, v).
- 4. Apply the inverse transform to obtain an initial guess  $I(x, \lambda)$ .



1.



#### **Problem**: negative counts in the backprojected image.

24





1. Zero all negative elements of the backprojection.





- 1. Zero all negative elements of the backprojection.
- 2. Fourier transform the result, use it to fill the wedges of F(u, v) that are not constrained by the data.





- 1. Zero all negative elements of the backprojection.
- 2. Fourier transform the result, use it to fill the wedges of F(u, v) that are not constrained by the data.
- 3. Inverse Fourier transform to obtain an improved backprojection.



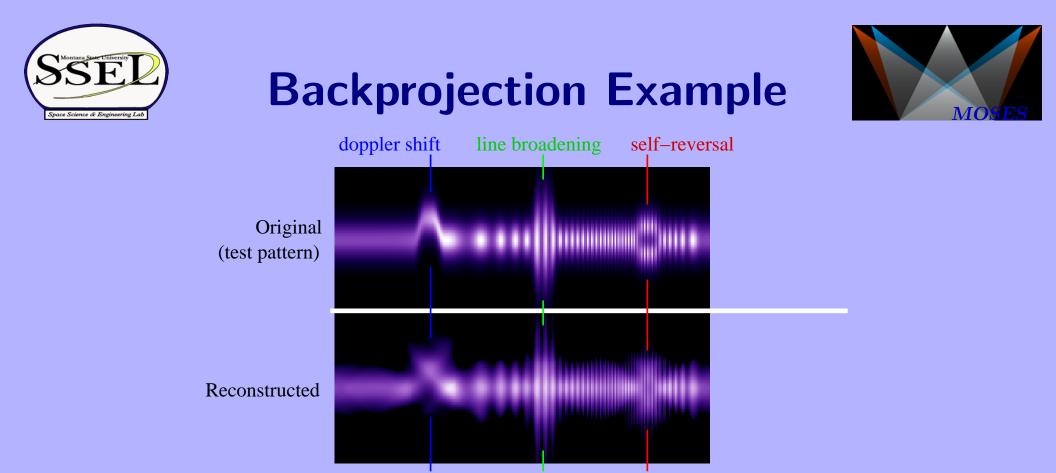


- 1. Zero all negative elements of the backprojection.
- 2. Fourier transform the result, use it to fill the wedges of F(u, v) that are not constrained by the data.
- 3. Inverse Fourier transform to obtain an improved backprojection.
- 4. Repeat until the sum of the negative counts in the backprojection is small compared to the total uncertainty in image counts.





- 1. Zero all negative elements of the backprojection.
- 2. Fourier transform the result, use it to fill the wedges of F(u, v) that are not constrained by the data.
- 3. Inverse Fourier transform to obtain an improved backprojection.
- 4. Repeat until the sum of the negative counts in the backprojection is small compared to the total uncertainty in image counts.
- 5. Zero all negative pixels in the backprojection.



A test pattern is projected onto the three spectrograph orders and then reconstructed by Fourier backprojection with two added constraints: (1) the slit averaged spectrum and (2) non-negativity. The doppler shift and line width are preserved but the self-reversal is suppressed.





# Smooth Multiplicative Algebraic Reconstruction Technique





# Smooth Multiplicative Algebraic Reconstruction Technique

1.  $G(x,\lambda) = I_0(x) I_\infty(\lambda)/N$  Initial guess.





## Smooth Multiplicative Algebraic Reconstruction Technique

1.  $G(x, \lambda) = I_0(x) I_\infty(\lambda)/N$  Initial guess. 2.  $[I'_0, I'_+, I'_-, I'_\infty] = T G$  Projection.





**Smooth Multiplicative** 

1.  $G(x,\lambda) = I_0(x) I_\infty(\lambda)/N$  Initial guess. 2.  $[I'_0, I'_+, I'_-, I'_\infty] = T G$  Projection. 3.  $G = G \left[ \frac{I_0(x)}{I'_0(x)} \right]^{\gamma} \cdot \left[ \frac{I_+(x+\lambda)}{I'_+(x+\lambda)} \right]^{\gamma} \cdot \left[ \frac{I_-(x-\lambda)}{I'_+(x-\lambda)} \right]^{\gamma} \cdot \left[ \frac{I_\infty(\lambda)}{I'_\infty(\lambda)} \right]^{\gamma}$  Correction.





**Smooth Multiplicative** 

1.  $G(x, \lambda) = I_0(x) I_\infty(\lambda)/N$  Initial guess. 2.  $[I'_0, I'_+, I'_-, I'_\infty] = T G$  Projection. 3.  $G = G \left[ \frac{I_0(x)}{I'_0(x)} \right]^{\gamma} \cdot \left[ \frac{I_+(x+\lambda)}{I'_+(x+\lambda)} \right]^{\gamma} \cdot \left[ \frac{I_-(x-\lambda)}{I'_-(x-\lambda)} \right]^{\gamma} \cdot \left[ \frac{I_\infty(\lambda)}{I'_\infty(\lambda)} \right]^{\gamma}$  Correction. 4.  $G = G \otimes \frac{1}{1+2a+2b} \begin{bmatrix} 0 & a & 0 \\ b & 1 & b \\ 0 & a & 0 \end{bmatrix}$  Smoothing.





**Smooth Multiplicative** 

1.  $G(x, \lambda) = I_0(x) I_\infty(\lambda)/N$  Initial guess. 2.  $[I'_0, I'_+, I'_-, I'_\infty] = T G$  Projection. 3.  $G = G \left[\frac{I_0(x)}{I'_0(x)}\right]^{\gamma} \cdot \left[\frac{I_+(x+\lambda)}{I'_+(x+\lambda)}\right]^{\gamma} \cdot \left[\frac{I_-(x-\lambda)}{I'_-(x-\lambda)}\right]^{\gamma} \cdot \left[\frac{I_\infty(\lambda)}{I'_\infty(\lambda)}\right]^{\gamma}$  Correction. 4.  $G = G \otimes \frac{1}{1+2a+2b} \begin{bmatrix} 0 & a & 0 \\ b & 1 & b \\ 0 & a & 0 \end{bmatrix}$  Smoothing. 5.  $[I'_0, I'_+, I'_-, I'_\infty] = T G$  Projection.





**Smooth Multiplicative** 

1.  $G(x,\lambda) = I_0(x) I_\infty(\lambda)/N$  Initial guess. 2.  $[I'_0, I'_+, I'_-, I'_\infty] = T G$  Projection. 3.  $G = G \left[ \frac{I_0(x)}{I'_0(x)} \right]^{\gamma} \cdot \left[ \frac{I_+(x+\lambda)}{I'_+(x+\lambda)} \right]^{\gamma} \cdot \left[ \frac{I_-(x-\lambda)}{I'_-(x-\lambda)} \right]^{\gamma} \cdot \left[ \frac{I_\infty(\lambda)}{I'_\infty(\lambda)} \right]^{\gamma}$  Correction. 4.  $G = G \otimes \frac{1}{1+2a+2b} \begin{bmatrix} 0 & a & 0 \\ b & 1 & b \\ 0 & a & 0 \end{bmatrix}$  Smoothing. 5.  $[I'_0, I'_+, I'_-, I'_\infty] = \overline{T}G$  Projection. 6. Evaluate goodness of fit,  $\chi_0^2$ ,  $\chi_+^2$ ,  $\chi_-^2$ .





**Smooth Multiplicative** 

1.  $G(x,\lambda) = I_0(x) I_\infty(\lambda)/N$  Initial guess. 2.  $[I'_0, I'_+, I'_-, I'_\infty] = T G$  Projection. 3.  $G = G \left[ \frac{I_0(x)}{I'_0(x)} \right]^{\gamma} \cdot \left[ \frac{I_+(x+\lambda)}{I'_+(x+\lambda)} \right]^{\gamma} \cdot \left[ \frac{I_-(x-\lambda)}{I'_-(x-\lambda)} \right]^{\gamma} \cdot \left[ \frac{I_\infty(\lambda)}{I'_\infty(\lambda)} \right]^{\gamma}$  Correction. 4.  $G = G \otimes \frac{1}{1+2a+2b} \begin{bmatrix} 0 & a & 0 \\ b & 1 & b \\ 0 & a & 0 \end{bmatrix}$  Smoothing. 5.  $[I'_0, I'_+, I'_-, I'_\infty] = \bar{T}G$  Projection. 6. Evaluate goodness of fit,  $\chi_0^2$ ,  $\chi_+^2$ ,  $\chi_-^2$ .

7. Adjust smoothing parameters,  $a = a/(\chi_+^2 \chi_-^2)$ ;  $b = b/\chi_0^2$ .






**Smooth Multiplicative** 

1.  $G(x,\lambda) = I_0(x) I_\infty(\lambda)/N$  Initial guess. 2.  $[I'_0, I'_+, I'_-, I'_\infty] = TG$  Projection. 3.  $G = G \left[ \frac{I_0(x)}{I'_0(x)} \right]^{\gamma} \cdot \left[ \frac{I_+(x+\lambda)}{I'_+(x+\lambda)} \right]^{\gamma} \cdot \left[ \frac{I_-(x-\lambda)}{I'_-(x-\lambda)} \right]^{\gamma} \cdot \left[ \frac{I_\infty(\lambda)}{I'_\infty(\lambda)} \right]^{\gamma}$  Correction. 4.  $G = G \otimes \frac{1}{1+2a+2b} \begin{bmatrix} 0 & a & 0 \\ b & 1 & b \\ 0 & a & 0 \end{bmatrix}$  Smoothing. 5.  $[I'_0, I'_+, I'_-, I'_\infty] = \bar{T}G$  Projection. 6. Evaluate goodness of fit,  $\chi_0^2$ ,  $\chi_+^2$ ,  $\chi_-^2$ . 7. Adjust smoothing parameters,  $a = a/(\chi_{+}^{2} \chi_{-}^{2})$ ;  $b = b/\chi_{0}^{2}$ . 8. Loop to (3).



#### **SMART** example











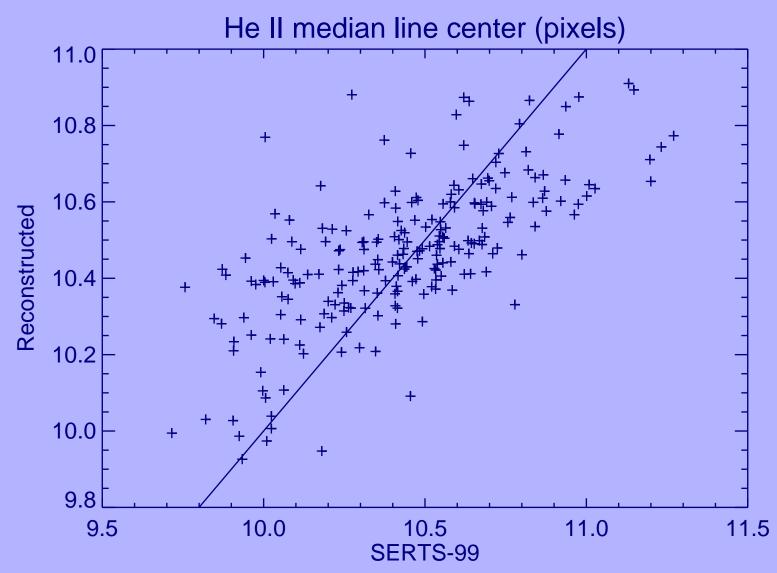
Differences between true and reconstructed line profile parameters. Line center and linewidth errors are in pixels. For each parameter, a mean offset and RMS error are given. One *MOSES* pixel is approximately 20 mÅ (20 km/s at 304 Å).

	center (median)		width (quartiles 1-3)	
Algorithm	mean	RMS	mean	RMS
Fourier	-0.01	0.32	-0.19	0.97
SMART	0.04	0.23	0.18	0.34



#### **Doppler Shift Estimation**







Acknowledgments



## The *MOSES* rocket project is sponsored by NASA grant NAG5-10997.