Solar activity was very low. No flares were observed. The visible disk was spotless.

No proton events were observed at geosynchronous orbit.

The greater than 2 MeV electron flux at geosynchronous orbit was at moderate levels during 24 -27 August. Fluxes decreased to normal levels during 28 -30 August.

Geomagnetic field activity was at quiet levels during 24 – 29 August. Activity increased to quiet to active levels on 30 August, with a single major storm period observed at high latitudes late on the 30th. Activity decreased to quiet levels by 31 August. ACE solar wind data indicated the elevated conditions were due to a recurrent coronal hole high-speed stream (CH HSS). Velocities at ACE increased from a low of about 300 km/s at 25/1856 UTC to a high of near 490 km/s at 30/1730 UTC before gradually decreasing to 450 km/s by the end of the period. Interplanetary magnetic field activity associated with the CH HSS included increased Bt (maximum of 12 nT at 30/0927 UTC) and southward Bz (maximum of -11 nT at 30/1422 UTC).

## Space Weather Outlook 02 September – 28 September 2009

Solar activity is expected to be very low.

No proton events are expected at geosynchronous orbit.

The greater than 2 MeV electron flux at geosynchronous orbit is expected to be at normal to moderate flux levels during the period with a chance for high levels during 02 - 04 September.

Geomagnetic field activity is expected to be at mostly quiet levels during the period. Isolated unsettled levels are expected on 02 - 05 and 14 - 17 September with isolated active levels possible on 26 September, all due to recurrent CH HSS effects.



|           | Radio   | Sun  | Sunspot                  | X-ray   |   |        |     | Flares |   |        |   |   |
|-----------|---------|------|--------------------------|---|---|--------|-----|--------|---|--------|---|---|
|           | Flux    | spot | Area                     | Background  | X | -ray F | lux |        | O | ptical |   |   |
| Date      | 10.7 cm | No.  | (10 <sup>-6</sup> hemi.) | )   | С | Μ      | Х   | S      | 1 | 2      | 3 | 4 |
| 24 August | 68      | 0    | 0                        | <a1.0< td=""><td>0</td><td>0</td><td>0</td><td>0</td><td>0</td><td>0</td><td>0</td><td>0</td></a1.0<> | 0 | 0      | 0   | 0      | 0 | 0      | 0 | 0 |
| 25 August | 67      | 0    | 0                        | <a1.0< td=""><td>0</td><td>0</td><td>0</td><td>0</td><td>0</td><td>0</td><td>0</td><td>0</td></a1.0<> | 0 | 0      | 0   | 0      | 0 | 0      | 0 | 0 |
| 26 August | 67      | 0    | 0                        | <a1.0< td=""><td>0</td><td>0</td><td>0</td><td>0</td><td>0</td><td>0</td><td>0</td><td>0</td></a1.0<> | 0 | 0      | 0   | 0      | 0 | 0      | 0 | 0 |
| 27 August | 68      | 0    | 0                        | <a1.0< td=""><td>0</td><td>0</td><td>0</td><td>0</td><td>0</td><td>0</td><td>0</td><td>0</td></a1.0<> | 0 | 0      | 0   | 0      | 0 | 0      | 0 | 0 |
| 28 August | 68      | 0    | 0                        | <a1.0< td=""><td>0</td><td>0</td><td>0</td><td>0</td><td>0</td><td>0</td><td>0</td><td>0</td></a1.0<> | 0 | 0      | 0   | 0      | 0 | 0      | 0 | 0 |
| 29 August | 68      | 0    | 0                        | <a1.0< td=""><td>0</td><td>0</td><td>0</td><td>0</td><td>0</td><td>0</td><td>0</td><td>0</td></a1.0<> | 0 | 0      | 0   | 0      | 0 | 0      | 0 | 0 |
| 30 August | 67      | 0    | 0                        | <a1.0< td=""><td>0</td><td>0</td><td>0</td><td>0</td><td>0</td><td>0</td><td>0</td><td>0</td></a1.0<> | 0 | 0      | 0   | 0      | 0 | 0      | 0 | 0 |

Daily Solar Data

# Daily Particle Data

|           |         |                             | Duty I an |                                     |  |  |  |  |  |
|-----------|---------|-----------------------------|-----------|-------------------------------------|--|--|--|--|--|
|           |         | ton Fluence                 |           | Electron Fluence                    |  |  |  |  |  |
|           | (proto  | ns/cm <sup>2</sup> -day-sr) | )         | (electrons/cm <sup>2</sup> -day-sr) |  |  |  |  |  |
| Date      | >1 MeV  | >10 MeV                     | >100 MeV  | >.6 MeV >2MeV >4 MeV                |  |  |  |  |  |
| 24 August | 1.3e+06 | 2.1e+04                     | 4.8e+03   | 1.0e+07                             |  |  |  |  |  |
| 25 August | 1.4e+06 | 2.0e+04                     | 4.6e + 03 | 1.1e+07                             |  |  |  |  |  |
| 26 August | 1.2e+06 | 2.1e+04                     | 4.3e+03   | 2.4e+06                             |  |  |  |  |  |
| 27 August | 1.1e+06 | 2.0e+04                     | 4.5e+03   | 7.2e+05                             |  |  |  |  |  |
| 28 August | 5.2e+05 | 2.1e+04                     | 4.4e+03   | 1.3e+05                             |  |  |  |  |  |
| 29 August | 5.5e+05 | 2.0e+04                     | 4.6e+03   | 1.8e+05                             |  |  |  |  |  |
| 30 August | 2.4e+06 | 2.0e+04                     | 4.4e+03   | 8.6e+04                             |  |  |  |  |  |
|           |         |                             |           |                                     |  |  |  |  |  |

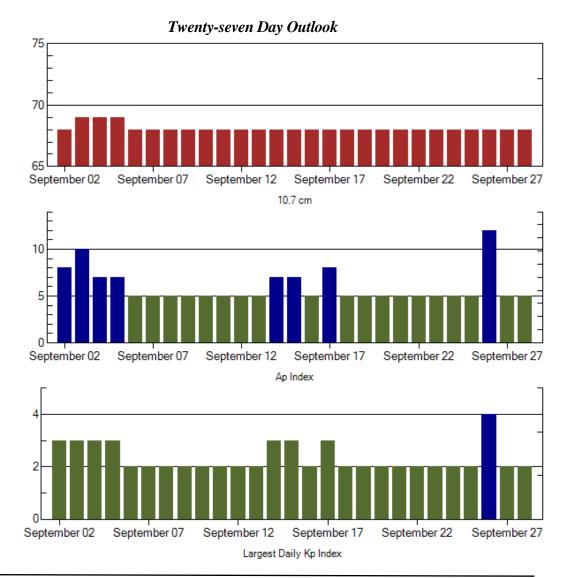
### Daily Geomagnetic Data

|           | Μ  | liddle Latitude | ]  | High Latitude   | I  | Estimated       |
|-----------|----|-----------------|----|-----------------|----|-----------------|
|           | F  | redericksburg   |    | College         | ]  | Planetary       |
| Date      | Α  | K-indices       | Α  | K-indices       | Α  | K-indices       |
| 24 August | 1  | 1-1-0-0-0-0-0-0 | 0  | 1-0-0-0-0-0-0-0 | 3  | 1-0-0-0-1-1-0-1 |
| 25 August | 2  | 0-1-0-0-1-0-1-1 | 1  | 1-0-0-0-0-0-1   | 3  | 1-1-0-0-1-1-0-2 |
| 26 August | 4  | 3-2-1-1-0-0-0   | 4  | 2-1-3-1-0-0-0-0 | 4  | 3-1-2-1-0-0-0-1 |
| 27 August | 4  | 1-2-0-1-1-2-2-1 | 3  | 1-1-0-0-1-2-1-1 | 5  | 1-1-0-0-2-2-2-2 |
| 28 August | 2  | 1-1-0-0-1-0-0-1 | 1  | 0-1-0-0-0-0-0-0 | 2  | 1-1-0-0-1-0-0-1 |
| 29 August | 2  | 0-1-1-1-1-0-0   | 1  | 0-0-1-1-0-0-0-0 | 2  | 0-1-1-0-1-0-0-1 |
| 30 August | 12 | 2-1-3-2-2-4-3-3 | 24 | 2-1-4-4-3-6-3-3 | 19 | 2-1-3-2-2-6-4-3 |

# Alerts and Warnings Issued

| Date & Time of Issue | Type of Alert or Warning     | Date & Time of Event UTC |
|----------------------|------------------------------|--------------------------|
| 30 Aug 1533          | ALERT: Geomagnetic $K = 4$   | 30 Aug 1532              |
| 30 Aug 1553          | WARNING: Geomagnetic $K = 5$ | 30 Aug 1552 - 1800       |
| 30 Aug 1618          | ALERT: Geomagnetic $K = 5$   | 30 Aug 1618              |
| 30 Aug 1641          | WARNING: Geomagnetic $K = 6$ | 30 Aug 1641 - 2100       |





|        | Radio Flux | •       | •        |        | Radio Flux | •       | -        |
|--------|------------|---------|----------|--------|------------|---------|----------|
| Date   | 10.7 cm    | A Index | Kp Index | Date   | 10.7 cm    | A Index | Kp Index |
| 02 Sep | 68         | 8       | 3        | 16 Sep | 68         | 5       | 2        |
| 03     | 69         | 10      | 3        | 17     | 68         | 8       | 3        |
| 04     | 69         | 7       | 3        | 18     | 68         | 5       | 2        |
| 05     | 69         | 7       | 3        | 19     | 68         | 5       | 2        |
| 06     | 68         | 5       | 2        | 20     | 68         | 5       | 2        |
| 07     | 68         | 5       | 2        | 21     | 68         | 5       | 2        |
| 08     | 68         | 5       | 2        | 22     | 68         | 5       | 2        |
| 09     | 68         | 5       | 2        | 23     | 68         | 5       | 2        |
| 10     | 68         | 5       | 2        | 24     | 68         | 5       | 2        |
| 11     | 68         | 5       | 2        | 25     | 68         | 5       | 2        |
| 12     | 68         | 5       | 2        | 26     | 68         | 12      | 4        |
| 13     | 68         | 5       | 2        | 27     | 68         | 5       | 2        |
| 14     | 68         | 7       | 3        | 28     | 68         | 5       | 2        |
| 15     | 68         | 7       | 3        |        |            |         |          |



|        |                            |   |   | 1   | Energeti  | ic Events  |  |   |   |  |  |  |
|--------|----------------------------|---|---|---|---|--|--|---|---|--|--|--|
| Ti     | me                         |   | X   | ray   | Opti  | cal Informatio   |  | Pe  | eak   | Sweep Freq   |  |  |
|        |                            | 1⁄2   |   | Integ   | Imp/  | Location   | Rgn  | Radi  | o Flux  | Intensity  |  |  |
| Begin  | Max                        | Max   | Class   | Flux  | Brtns   | Lat CMD  | #  | 245   | 2695  | II IV  |  |  |
| Observ | ved                        |   |   |   |   |  |  |   |   |  |  |  |
|        |                            |   |   |   |   |  |  |   |   |  |  |  |
|        |                            |   |   |   | Flar  | e List   |  |   |   |  |  |  |
|        |                            |   |   |   |   |  |  | Optical   |   |  |  |  |
| _      |                            | Time  | e   |   | 2   | X-ray  | Imp /  | Lo  | cation  | Rgn  |  |  |
| I      | Begin                      | Max   |   | End   | (   | Class.   | Brtns  | Lat   | CMD   |  |  |  |
|        | No Fl                      | ares C  | bserv   | ed  |   |  |  |   |   |  |  |  |
|        | No Fl                      | ares C  | bserv   | ed  |   |  |  |   |   |  |  |  |
|        | No Fl                      | ares C  | bserv   | ed  |   |  |  |   |   |  |  |  |
|        | No Fl                      | ares C  | bserv   | ed  |   |  |  |   |   |  |  |  |
|        | No Fl                      | ares C  | bserv   | ed  |   |  |  |   |   |  |  |  |
|        | No Fl                      | ares C  | bserv   | ed  |   |  |  |   |   |  |  |  |
| 0      |                            |   |   |   |   |  |  |   |   |  |  |  |
|        | <u>Begin</u><br>Obser<br>j | <u>Begin</u><br>No Fl<br>No Fl<br>No Fl<br>No Fl<br>No Fl<br>No Fl<br>No Fl | <sup>1/2</sup><br>Begin Max Max<br>Observed<br>Begin Max<br>No Flares C<br>No Flares C<br>No Flares C<br>No Flares C<br>No Flares C<br>No Flares C<br>No Flares C | Image: Particular structure   Image: Particular structure     Begin   Max     Observed   Max     Begin   Max     No Flares   Observed     No Flares   Observed | ½ Integ   Begin Max Max Class Flux   Observed       End Max End     No Flares Observed     No Flares Observed    No Flares Observed    No Flares Observed    No Flares Observed    No Flares Observed    No Flares Observed | ½   Integ   Imp/     Begin   Max   Max   Class   Flux   Brtns     Observed   Imp/   Brtns   Observed   Flare     Imp/   Imp/   Imp/   Brtns   Observed     Observed   Imp/   Brtns   Observed     Imp/   Imp/   Imp/   Brtns     Begin   Max   End   O     Imp/   Imp/   Imp/   Imp/     Begin   Max   End   O     No   Flares   Observed   No     No   Flares   Observed   No     No   Flares   Observed   No     No   Flares   Observed   No     No   Fl | ½ Integ Imp/ Location   Begin Max Class Flux Brtns Lat CMD   Observed Flare List   Time X-ray   Begin Max End Class.   No Flares Observed   No Flares Observed | ½   Integ   Imp/   Location   Rgn     Begin   Max   Max   Class   Flux   Brtns   Lat   CMD   #     Observed   Flare List   End   X-ray   Imp/     Begin   Max   End   Class.   Brtns     Max   End   Class.   Brtns     No   Flares   Observed     No   Flar | ½ Integ Imp/ Location Rgn Radie   Begin Max Max Class Flux Brtns Lat CMD # 245   Observed Flare Lat CMD # 245   Flare List   Optical   Time X-ray Imp/ Loc   Begin Max End Class. Brtns Lat   No Flares Observed No Flares Observed   No Flares Observed No Flares Observed | 1/2   Integ   Imp/   Location   Rgn   Radio Flux     Begin   Max   Max   Class   Flux   Brtns   Lat   CMD   #   245   2695     Observed   Flare List     Optical     Time   X-ray   Imp /   Location     Begin   Max   End   Class.   Brtns   Lat CMD     No   Flares   Optical   X-ray   Imp /   Location     No   Flares   Observed   No   Flares   Observed     No   Flares   Observed   No |  |  |

# **Region Summary**

| Locat            | on    | Sunspot Characteristics |         |       |       |       |   | Flares |   |   |   |       |    |
|------------------|-------|-------------------------|---------|-------|-------|-------|---|--------|---|---|---|-------|----|
|                  | Helio | Area                    | Extent  | Spot  | Spot  | Mag   |   | X-ray  | y |   | ( | Optic | al |
| ate (° Lat ° CMD | Lon   | (10 <sup>-6</sup> hemi) | (helio) | Class | Count | Class | С |        |   | S | 1 | 2     | 3  |



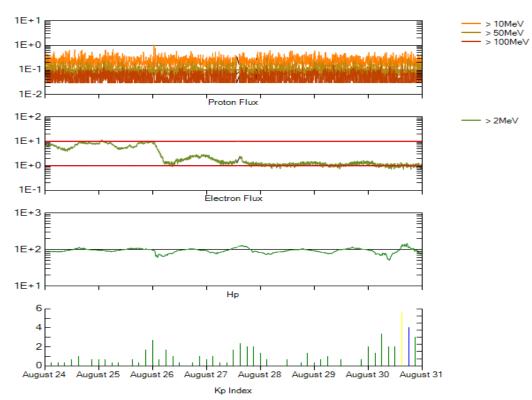
|           |          |            |          |             | monthly    | mean values |        |           |        |
|-----------|----------|------------|----------|-------------|------------|-------------|--------|-----------|--------|
|           |          |            | ot Numbe |             |            | Radio       |        | Geoma     | 0      |
|           | Observed | values     |          | Smooth      | values     | *Penticton  | Smooth | Planetary | Smooth |
| Month     | SEC      | RI         | RI/SEC   | SEC         | RI         | 10.7 cm     | Value  | Ap        | Value  |
|           |          |            |          | 2           | 007        |             |        |           |        |
| September | r 4.8    | 2.4        | 0.50     | 9.9         | 5.9        | 67.1        | 71.5   | 9         | 7.8    |
| October   | 1.3      | 0.9        | 0.70     | 10.0        | 6.0        | 65.5        | 71.5   | 9         | 7.9    |
| November  |          | 0.9<br>1.7 | 0.70     | 10.0<br>9.4 | 0.0<br>5.7 | 69.7        | 71.3   | 5         | 7.9    |
| December  |          | 10.1       | 0.68     | 9.4<br>8.1  | 3.7<br>4.9 | 78.6        | 70.5   | 4         | 7.8    |
| December  | 10.2     | 10.1       | 0.02     | 0.1         | 4.9        | / 8.0       | 70.5   | 4         | 7.0    |
|           |          |            |          | 2           | 008        |             |        |           |        |
| January   | 5.1      | 3.3        | 0.67     | 6.9         | 4.2        | 72.1        | 70.0   | 6         | 7.7    |
| February  | 3.8      | 2.1        | 0.55     | 5.9         | 3.6        | 71.2        | 69.6   | 9         | 7.6    |
| March     | 15.9     | 9.3        | 0.58     | 5.3         | 3.3        | 72.9        | 69.5   | 10        | 7.4    |
| April     | 4.9      | 2.9        | 0.59     | 5.3         | 3.4        | 70.3        | 69.6   | 9         | 7.1    |
| May       | 5.7      | 3.2        | 0.51     | 5.7         | 3.5        | 68.4        | 69.7   | 6         | 6.9    |
| June      | 4.2      | 3.4        | 0.74     | 5.2         | 3.3        | 65.9        | 69.2   | 7         | 6.8    |
| July      | 1.0      | 0.8        | 0.50     | 4.5         | 2.8        | 65.8        | 68.8   | 6         | 6.6    |
| August    | 0.0      | 0.5        | -1.00    | 4.4         | 2.0        | 66.4        | 68.6   | 5         | 6.2    |
| September |          | 1.1        | 0.73     | 3.7         | 2.7        | 67.1        | 68.4   | 5         | 5.8    |
| September | 1.5      | 1.1        | 0.75     | 5.7         | 2.5        | 07.1        | 00.4   | 5         | 5.0    |
| October   | 5.2      | 2.9        | 0.56     | 2.9         | 1.9        | 68.3        | 68.2   | 6         | 5.4    |
| November  | 6.8      | 4.1        | 0.60     | 2.7         | 1.8        | 68.6        | 68.3   | 3         | 5.1    |
| December  | 1.3      | 0.8        | 0.62     | 2.7         | 1.7        | 69.2        | 68.5   | 2         | 4.9    |
|           |          |            |          | 2           | 009        |             |        |           |        |
| January   | 2.8      | 1.3        | 0.54     | 3.0         | 1.8        | 69.8        | 68.7   | 3         | 4.8    |
| February  | 2.5      | 1.4        | 0.56     | 3.1         | 1.9        | 70.0        | 68.9   | 4         | 4.7    |
| March     | 0.7      | 0.7        | 1.00     | 0.1         | 1.7        | 69.2        | 00.7   | 4         | /      |
|           | 0.7      | 0.7        | 1.00     |             |            | 07.2        |        |           |        |
| April     | 1.2      | 1.2        | 1.00     |             |            | 69.7        |        | 4         |        |
| May       | 3.9      | 2.9        | 0.74     |             |            | 70.6        |        | 4         |        |
| June      | 6.6      | 2.6        | 0.39     |             |            | 68.6        |        | 5         |        |
| July      | 5.0      | 3.5        | 0.70     |             |            | 68.3        |        | 5         |        |
| •         |          |            |          |             |            |             |        | 5         |        |
| August    | 0.3      | 0.0        | 0.00     |             |            | 67.3        |        | 5<br>5    |        |

#### *Recent Solar Indices (preliminary) Of the observed monthly mean values*

**NOTE:** All values are preliminary estimates except for RI Sunspot Numbers which are final values when available.

Cycle 23 started in May 1996 with an RI=8.0. Cycle 23 maximum was April 2000 with an RI=120.8. \*\*SWPC sunspot number was less than RI value, so a ratio could not be computed.





Weekly Geosynchronous Satellite Environment Summary Week Beginning 24 August 2009

# GOES-11 designated Primary Electron Satellite and GOES-10 Secondary: December 1, 2008 the GOES-12 Electron sensor began experiencing periods of noise and sensor is unreliable.

Protons plot contains the five-minute averaged integral proton flux (protons/cm<sup>2</sup>-sec -sr) as measured by GOES-11 (W135) for each of three energy thresholds: greater than 10, 50, and 100 MeV.

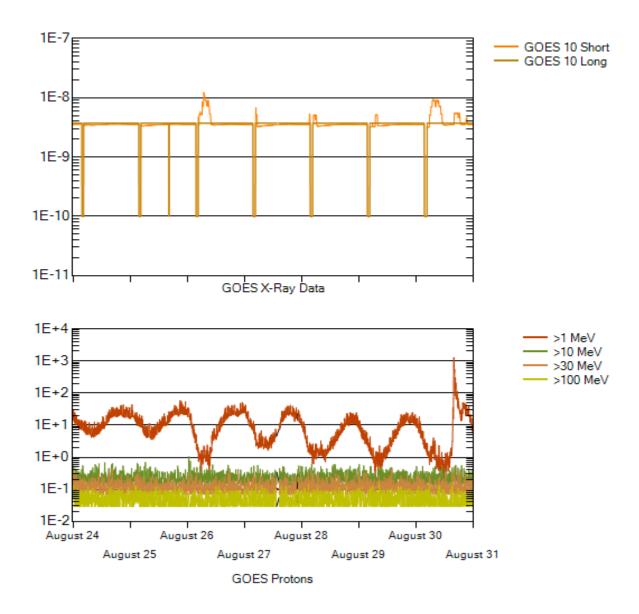
Electrons plot contains the five-minute averaged integral electron flux (electrons/cm<sup>2</sup>-sec -sr) with energies greater than 2 MeV at GOES-11.

Hp plot contains the five minute averaged magnetic field H - component in nanoteslas (nT) as measured by GOES-11. The H component is parallel to the spin axis of the satellite, which is nearly parallel to the Earth's rotation axis.

Kp plot contains the estimated planetary 3-hour K-index (derived by the Air Force Weather Agency) in real time from magnetometers at Meanook, Canada; Sitka, AK; Glenlea, Canada; St. Johns, Canada; Ottawa, Canada; Newport, WA; Fredericksburg, VA; Boulder, CO; Fresno, CA and Hartland, UK. These data are made available through cooperation from the Geological Survey of Canada (GSC), British Geological Survey (BGS) and the US Geological Survey. These may differ from the final Kp values derived from a more extensive network of magnetometers.

The data included here are those now available in real time at the SWPC and are incomplete in that they do not include the full set of parameters and energy ranges known to cause satellite operating anomalies. The proton and electron fluxes and Kp are "global" parameters that are applicable to a first order approximation over large areas. H parallel is subject to more localized phenomena and the measurements generally are applicable to within a few degrees of longitude of the measuring satellite.



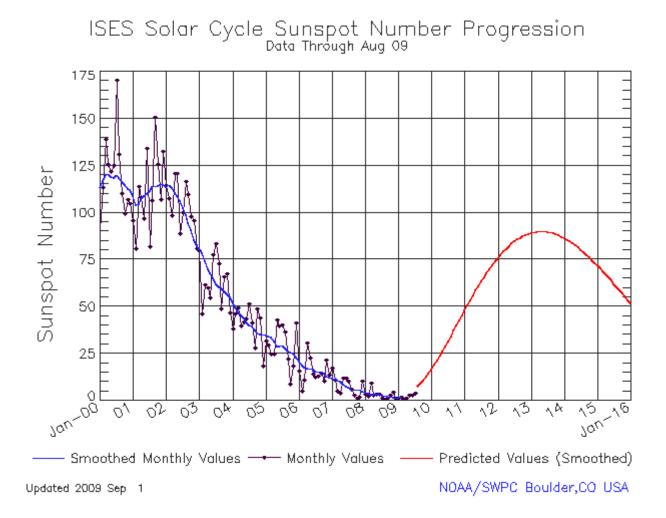


#### Weekly GOES Satellite X-ray and Proton Plots

X-ray plot contains five-minute averaged x-ray flux (watts/ $m^{2}$ ) as measured by GOES 10 (W060) and GOES 11 (W135) in two wavelength bands, .05 - .4 and .1 - .8 nm. The letters A, B, C, M and X refer to x-ray event levels for the .1 - .8 nm band.

Proton plot contains the five-minute averaged integral proton flux (protons/cm<sup>2</sup> –sec-sr) as measured by GOES-11 for each of the energy thresholds: >1, >10, >30 and >100 MeV. P10 event threshold is 10 pfu (protons/cm<sup>2</sup>-sec-sr) at greater than 10 MeV.

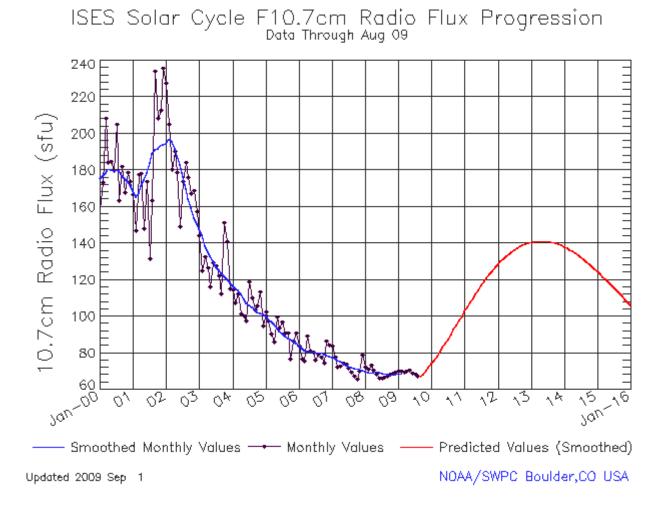




| Smoothed Sunspot N | umber Prediction |
|--------------------|------------------|
|--------------------|------------------|

|      |       |       |       |       |       |       |       | 11041 |       |       |       |       |
|------|-------|-------|-------|-------|-------|-------|-------|-------|-------|-------|-------|-------|
|      | Jan   | Feb   | Mar   | Apr   | May   | Jun   | Jul   | Aug   | Sep   | Oct   | Nov   | Dec   |
| 2008 | 4     | 4     | 3     | 3     | 4     | 3     | 3     | 3     | 2     | 2     | 2     | 2     |
|      | (***) | (***) | (***) | (***) | (***) | (***) | (***) | (***) | (***) | (***) | (***) | (***) |
| 2009 | 2     | 2     | 3     | 3     | 4     | 5     | 6     | 8     | 9     | 11    | 13    | 15    |
|      | (***) | (***) | (1)   | (2)   | (3)   | (5)   | (5)   | (6)   | (7)   | (7)   | (8)   | (9)   |
| 2010 | 17    | 20    | 21    | 24    | 26    | 29    | 32    | 34    | 37    | 40    | 43    | 45    |
|      | (9)   | (10)  | (10)  | (10)  | (10)  | (10)  | (10)  | (10)  | (10)  | (10)  | (10)  | (10)  |
| 2011 | 48    | 51    | 53    | 56    | 59    | 61    | 63    | 66    | 68    | 70    | 72    | 74    |
|      | (10)  | (10)  | (10)  | (10)  | (10)  | (10)  | (10)  | (10)  | (10)  | (10)  | (10)  | (10)  |
| 2012 | 76    | 78    | 79    | 81    | 82    | 84    | 85    | 86    | 87    | 88    | 88    | 89    |
|      | (10)  | (10)  | (10)  | (10)  | (10)  | (10)  | (10)  | (10)  | (10)  | (10)  | (10)  | (10)  |
| 2013 | 89    | 90    | 90    | 90    | 90    | 90    | 90    | 89    | 89    | 89    | 88    | 87    |
|      | (10)  | (10)  | (10)  | (10)  | (10)  | (10)  | (10)  | (10)  | (10)  | (10)  | (10)  | (10)  |
| 2014 | 86    | 86    | 85    | 84    | 83    | 81    | 80    | 79    | 78    | 76    | 75    | 73    |
|      | (10)  | (10)  | (10)  | (10)  | (10)  | (10)  | (10)  | (10)  | (10)  | (10)  | (10)  | (10)  |
| 2015 | 72    | 70    | 69    | 67    | 65    | 64    | 62    | 60    | 59    | 57    | 55    | <br>  |
|      | (10)  | (10)  | (10)  | (10)  | (10)  | (10)  | (10)  | (10)  | (10)  | (10)  | (10)  | 54    |
|      |       |       |       |       |       |       |       |       |       |       |       |       |





|      |             |             |                   | noome             | u r rv.           |                   |                   | 1A I I U          | ncuon             |                   |                   |                   |
|------|-------------|-------------|-------------------|-------------------|-------------------|-------------------|-------------------|-------------------|-------------------|-------------------|-------------------|-------------------|
|      | Jan         | Feb         | Mar               | Apr               | May               | Jun               | Jul               | Aug               | Sep               | Oct               | Nov               | Dec               |
| 2008 | 70<br>(***) | 70<br>(***) | 70<br>(***)       | 70<br>(***)       | 70<br>(***)       | 69<br>(***)       | 69<br>(***)       | 69<br>(***)       | 68<br>(***)       | 68<br>(***)       | 68<br>(***)       | 69<br>(***)       |
| 2009 | 69<br>(***) | 69<br>(***) | 69<br>(1)         | 69<br>(1)         | 69<br>(2)         | 69<br>(3)         | 69<br>(4)         | 70<br>(4)         | 71<br>(5)         | 71<br>(6)         | 72<br>(7)         | 74<br>(8)         |
| 2010 | 75<br>(8)   | 77<br>(9)   | 78<br>(9)         | 81<br>(9)         | 83<br>(9)         | 85<br>(9)         | 88<br>(9)         | 90<br>(9)         | 93<br>(9)         | 95<br>(9)         | 98<br>(9)         | 100<br>(9)        |
| 2011 | 103<br>(9)  | 105<br>(9)  | 108<br>(9)        | 110<br>(9)        | 112<br>(9)        | 115<br>(9)        | 117<br>(9)        | 119<br>(9)        | 121<br>(9)        | 123<br>(9)        | 125<br>(9)        | 127<br>(9)        |
| 2012 | 128<br>(9)  | 130<br>(9)  | 132<br>(9)        | 133<br>(9)        | 134<br>(9)        | 135<br>(9)        | 136<br>(9)        | 137<br>(9)        | 138<br>(9)        | 139<br>(9)        | 140<br>(9)        | 140<br>(9)        |
| 2013 | 141<br>(9)  | 141<br>(9)  | (9)<br>141<br>(9) | (9)<br>141<br>(9) | (9)<br>141<br>(9) | (9)<br>141<br>(9) | (9)<br>141<br>(9) | (9)<br>141<br>(9) | (9)<br>140<br>(9) | 140<br>(9)        | 139<br>(9)        | (9)<br>139<br>(9) |
| 2014 | 138         | 137         | 136               | 136               | 135               | 134               | 132               | 131               | 130               | 129               | 127               | 126               |
| 2015 | (9)<br>125  | (9)<br>123  | (9)<br>122<br>(0) | (9)<br>120<br>(0) | (9)<br>119<br>(0) | (9)<br>117<br>(0) | (9)<br>116<br>(0) | (9)<br>114<br>(0) | (9)<br>113<br>(0) | (9)<br>111<br>(0) | (9)<br>110<br>(0) | (9)<br>108<br>(0) |
|      | (9)         | (9)         | (9)               | (9)               | (9)               | (9)               | (9)               | (9)               | (9)               | (9)               | (9)               | (9)               |

#### **Smoothed F10.7cm Radio Flux Prediction**



