Energy Release Process in the 2021 October 28 X1.0 Flare

BROCK PARKER CHUNMING ZHU JIONG QIU DANA LONGCOPE


## OVERVIEW

### BACKGROUND

01

03

#### Solar flares, SDO, EBTEL



#### PREVIOUS WORK

Magnetic Extrapolation, UFC, Two-phase Heating

#### CURRENT WORK

Python SynthesizAR, Importing loop EBTEL results



#### EXTENSION

Loop distributions

# BACKGROUND

0

 $\bigcirc$ 

## SOLAR FLARES


Intense eruption of electromagnetic radiation from the sun's atmosphere.

#### Image Credit: SDO AIA

### SDO – Solar Dynamics Observatory



Magnetic Field in the Photosphere



Upper Photosphere and Transition Region, 10,000 K



Transition Region and Chromosphere, 50,000 K



193 Å

Upper Transition Region and Corona, 600,000 K

Corona, 1,000,000 K



Flaring Regions, 10,000,000 K

Image Credit: https://www.nasa.gov/mission\_pages/sdo/how-sdo-sees-the-sun

EBTEL – Enthalpy Based Time Evolution of Loops  $rac{dar{P}}{dt}pproxrac{2}{3}igg[ar{Q}-rac{1}{L}(R_c+R_{tr})-rac{F}{L}igg(1-rac{3}{2}rac{kar{T}}{arepsilon}igg)igg]$  $d\bar{n}$  $rac{dar{n}}{dt} = -rac{c_2}{5c_3kLar{T}}(F_0+R_{tr}) + rac{F}{arepsilon L}igg(1-rac{c_2}{5c_3}rac{arepsilon}{kar{T}}igg)$ 

#### EQUILIBRIUM

Energy balance between coronal heating and losses by radiation and thermal conduction.

#### ENTHAPLY

Equate enthalpy flux of plasma with change in heat flux relative to radiation loss rate in the transition region.

(Klimchuk et al., 2008)

# $H_i(t) = \lambda igg[ I_i qigg(rac{|t-t_i|}{ au_i}igg) igg]$

## UFC

UV Footprint Calorimeter Method, assuming the heating of the loops is proportional to the brightness of loop feet.

(Qiu et al., 2012)

# 02 PREVIOUS WORK

0

## PROCESS

#### LIGHTCURVES

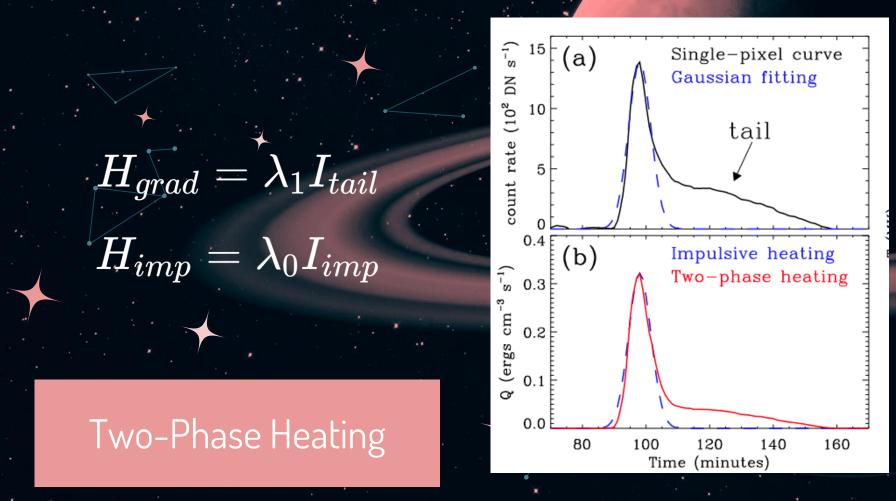
Flare lightcurves for each different SDO EUV wavelength.

#### EBTEL

Run 0D simulations of the loops and generate synthetic lightcurves.

#### IMAGES

Load simulations and generate animations using SynthesizAR.



(Qiu & Longcope, 2016, Zhu et al., 2018)

## Magnetic Extrapolation

Simulating magnetic field loops from HMI data.

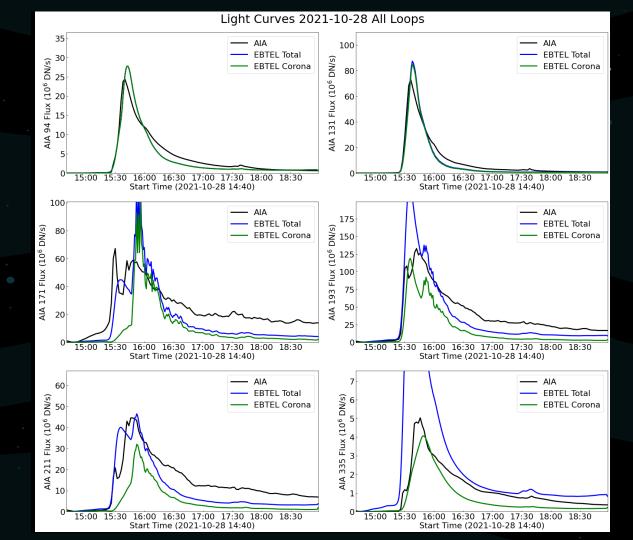
# 03 CURRENT WORK

0

### OUR FLARE 20211028 X1.0

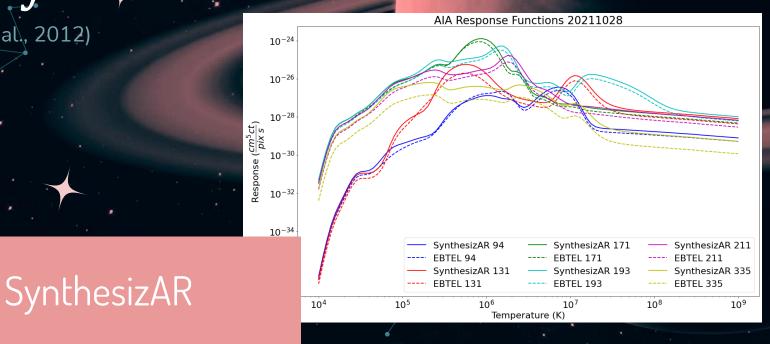
## LIGHT CURVES

Light curves of the entire flaring region from observational data compared with synthetic emissions.

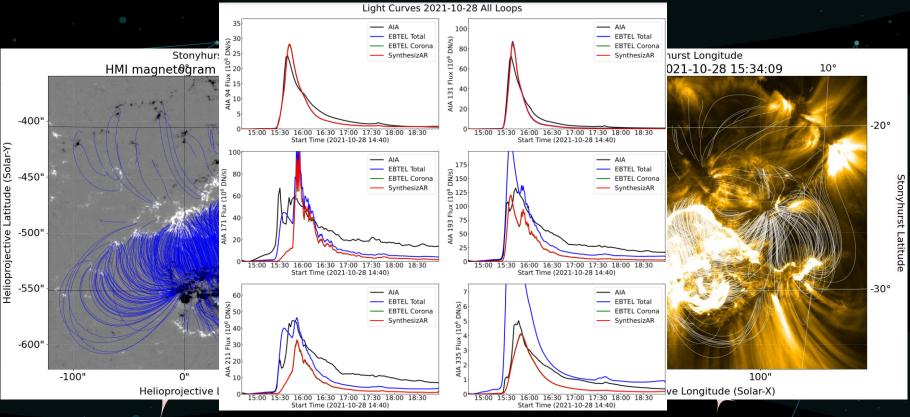


# $p_c = dh K_c(T_e) n_e^{2^+}$

(Boerner et al., 2012)



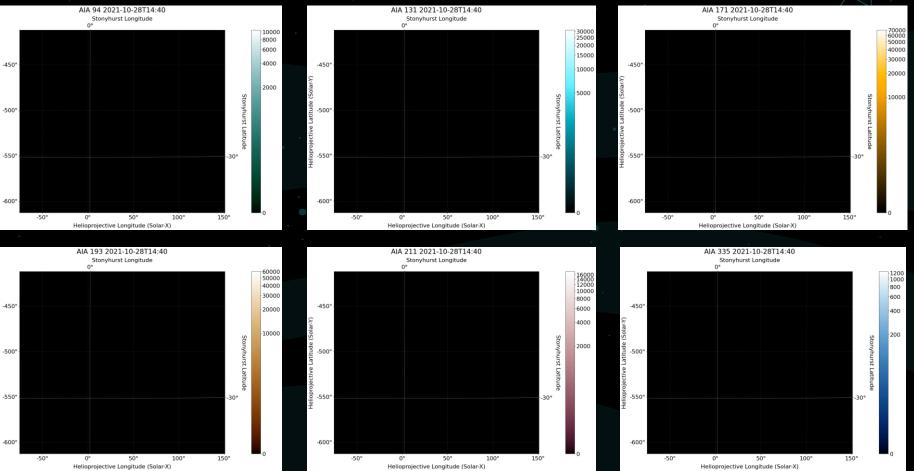
.(Barnes et al., 2019)



## **IMPORTING LOOPS**

EBTEL and Coordinates. Uniform temperature and density.

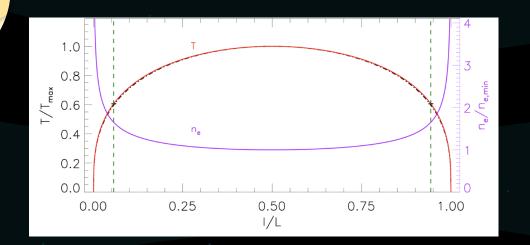
### ANIMATIONS



# EXTENSIONS

0

 $\mathbf{04}$ 



$$T(s) = 1.29\langle T \rangle (1 - (\frac{S}{L})^2)^{1/3}$$
$$n(s) = 0.77\langle n \rangle (1 - (\frac{S}{L})^2)^{-1/3}$$

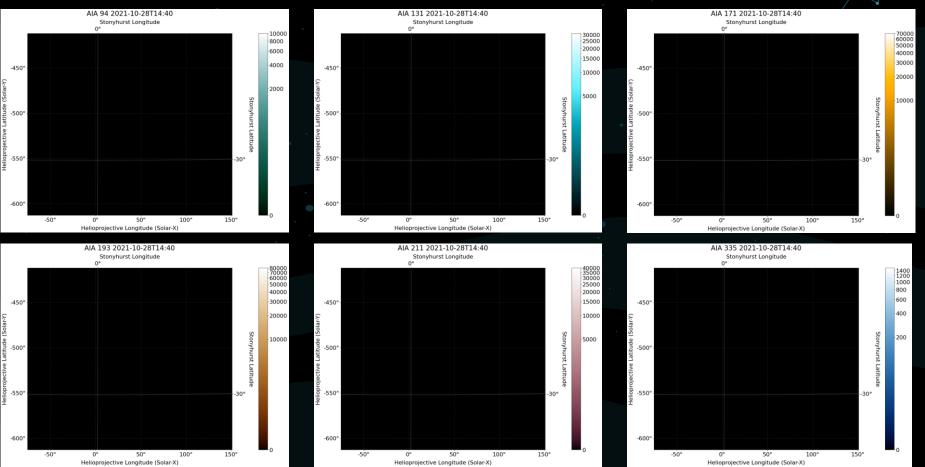
### LOOP DISTRIBUTIONS RTV distributions for temperature and density.

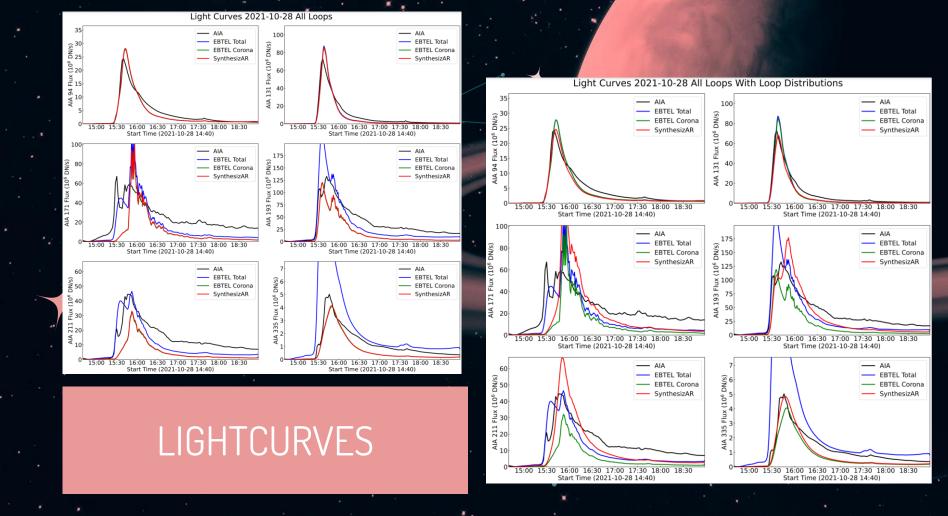
(Rosner et al. 1978; Credit: Dana Longcope)

## LOOP DISTRIBUTIONS

Footpoint brightness

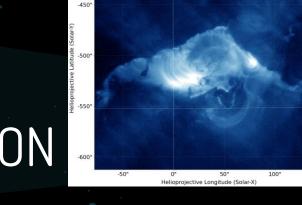
ANIMATIONS

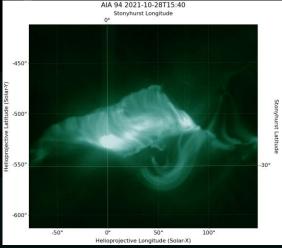




## COMPARISON

Comparing synthetic images to actual data.






AIA 335 2021-10-28T15:40

Stonyhurst Longitude

-30°

0

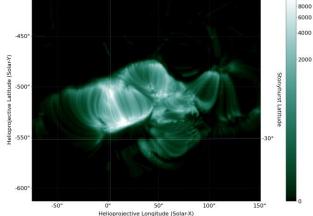


AIA Synthetic 335 2021-10-28T15:40

Stonyhurst Longitude

nº





200

2000

10000

### **BIBLIOGRAPHICAL REFERENCES**

- J. A. Klimchuk, et al. 2008, ApJ, 682, 1351.
- Highly Efficient Modeling of Dynamic Coronal Loops
- Jiong Qiu, et al. 2012, ApJ, 752, 124.

Heating of Flare Loops with Observationally Constrained Heating Functions (UFC or UV Footprint Calorimeter Method)

- Jiong Qiu and Longcope, Dana 2016, *ApJ*, 820, 14. Long Duration Flare Emission: Impulsive Heating or Gradual Heating?
- Chunming Zhu, et al. 2018, ApJ, 856, 27.

Two-Phase Heating in Flaring Loops

• W. T. Barnes, et al. 2019, ApJ, 880, 56.

Understanding Heating in Active Region Cores through Machine Learning. I. Numerical Modeling and Predicted Observables

• R. Rosner, et al. 1978, ApJ, 220, 634.

Initial Calibration of the Atmospheric Imaging Assembly (AIA) on the Solar Dynamics Observatory (SDO)

• Paul Boerner, et al. 2012, Solar Physics 275, 41.

Dynamics of the quiescent solar corona

# THANKS!

Do you have any questions?



bparke13@uwyo.edu
https://solar.physics.montana.edu/home/w
ww/reu/2022/bparker/index.html

Advisor: Dr. Chunming Zhu

#### **CREDITS:**

This presentation template was created by **Slidesgo**, including icons by **Flaticon**, and infographics & images by **Freepik**